

Compatible with Up to Control Category 4, PLe and SIL3

# Safety Liquid Leak Sensor

SQ4 SERIES



# SQ4 SERIES



Certified ( (

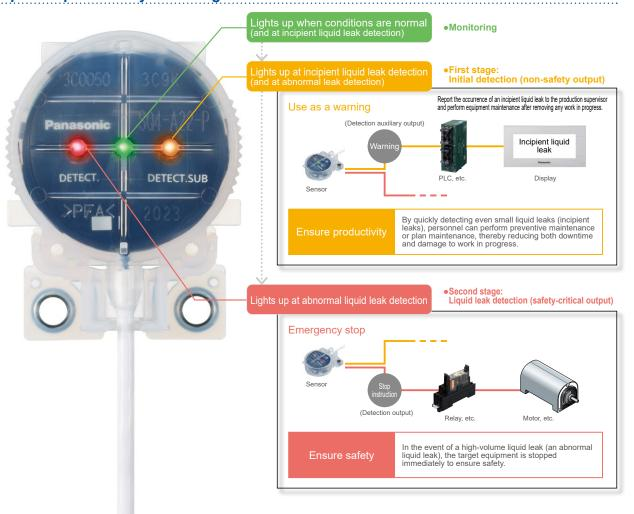
**S** 

Conforming to **SEMI-S2** 

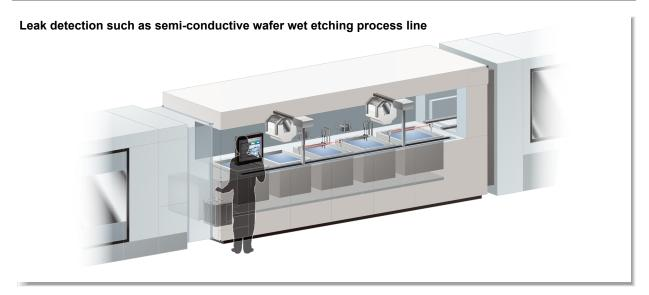
The control category differs depending on the configuration and wiring of the external circuit.

## Two-stage detection × Safety certification

## Improved productivity! Two-stage detection




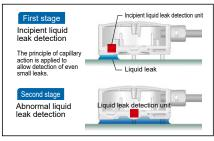
### **APPLICATIONS**

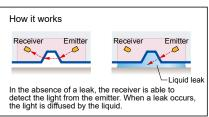


# Two-stage detection addresses both incipient liquid leaks (by generating a warning) and abnormal liquid leaks (by initiating an emergency stop).

On the bottom of the sensor are two detection units, one located at the front and one at the center. If a liquid leak occurs in front of the sensor. the front detection unit will detect even a small incipient leak. When the leak increases in volume and reaches the center of the sensor, it will be detected as an abnormal leak. While previous implementations of two-stage liquid leak detection have relied on two separate sensors installed at different heights, the SQ4 delivers the same full-featured detection capability in a single sensor unit.







### The SQ4 can also detect human error (improper installation).

In addition to detecting liquid leaks, the **SQ4** can detect both human error (such as a failure to install the sensor) and sensor malfunctions. If the sensor itself or the sensor and its mounting bracket have become dislodged, have been improperly installed, or are suffering from a broken cable connection, light from the emitter will not reach the receiver, causing the device to generate the same output as if a liquid leak had occurred.


Knurling on the sides of the sensor head makes it easy to grip.



When conditions are normal Sensor light from the emitter is able to reach the receiver.



When the sensor has been installed improperly

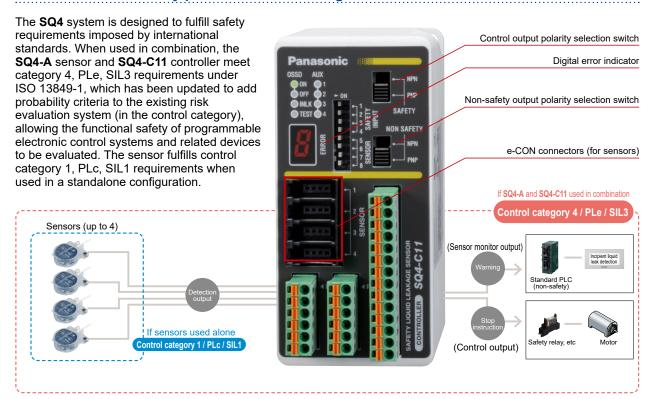


#### The SQ4 can also be used alone.

The **SQ4** can also be used without a controller, allowing the benefits of two-stage detection to be added to existing equipment by augmenting or replacing existing detection systems.

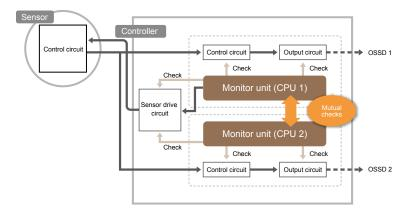
## Acquire safety certification.

## The SQ4 delivers safety performance of the highest caliber.

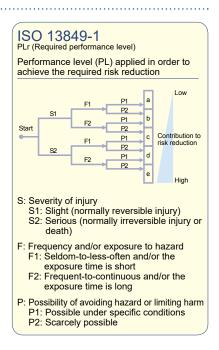


## Dual CPUs deliver an advanced level of safety control.

The controller's two independent CPUs mutually check the unit's operating state, and redundant signal processing and output circuits ensure safety. Failure mode and effects analysis (FMEA)\* further increases operational safety.

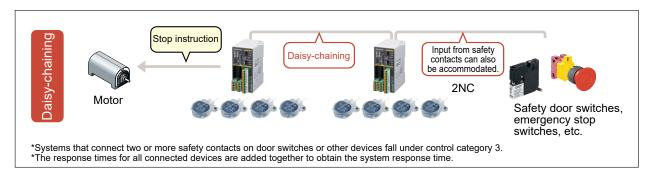


\*FMEA comprises a systematic method for analyzing latent failures and defects so that they can be prevented from manifesting themselves.

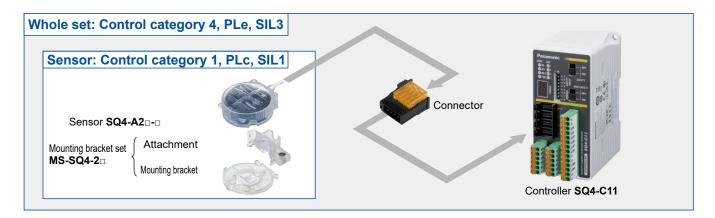


## Reduce wiring and lower costs by daisy-chaining controllers and other safety equipment.

The controller's safety input function can be used to connect wiring used to daisy-chain controllers together as well as input from safety contacts (2NC) on emergency stop switches, safety door switches, and other devices. In this way, safety output can be aggregated onto a single line to reduce safety circuit wiring and lower costs.



## PRODUCT CONFIGURATION



## ORDER GUIDE

#### **Sensors**

Туре	Appearance	Sensing object (Note 1)	Model No.	Output
For standard liquid		Water etc.	SQ4-A21-P	PNP open-collector transistor
For staliquid	Material: Polypropylene	vvaler etc.	SQ4-A21-N	NPN open-collector transistor
For chemical liquid		Sulfuric acid, Hydrochloric acid, Phosphoric acid, Ammonia,	SQ4-A22-P	PNP open-collector transistor
For ch liquid	Material: PFA	Fluorinert™ (Note 2), Galden® (Note 2) or Fluorine etc.	SQ4-A22-N	NPN open-collector transistor

Notes: 1) The agents mentioned above are examples. It may not be detected depending on viscosity the agent. Before using this device, check the detecting liquid and installation condition.

2) Fluorinert is the world wide trademark of 3M. Galden is the registered trademark of Solvay.

## Mounting bracket set Make

Make sure to purchase the sensor and controller as a set.

Type	Appearance				Songing object	Model No.
Type	Attachment		Mounting bracket		Sensing object	Model No.
For standard liquid		Material: Polypropylene		Material: PVC	Water etc.	MS-SQ4-21
liquid				Material: PFA	Liquids with comparatively high surface tension such as Sulfuric acid, Hydrochloric acid, Phosphoric acid, and Ammonia	MS-SQ4-22
chemical liquid				Liquids with comparatively low surface tension such as Fluorinert™ (Note), Galden® (Note), and Hydrogen fluoride	MS-SQ4-23	
For c		Material: PFA		Material: PVC	Liquids such as low-concentration hydrogen fluoride	MS-SQ4-24

 $\label{eq:Note:Fluorinert} \textbf{Note: Fluorinert is the world wide trademark of SM. Galden is the registered trademark of Solvay.}$ 

## Connectors Make sure to purchase the connector when using the controller.

	Designation	Model No.	Description	
	Hook-up	CN-EP2	For <b>SQ4-A21</b> -□ (PVC cable) It is used to connect to the controller. Yellow 5 pcs. per set	
	connector (e-CON)	CN-EP3	For <b>SQ4-A22-</b> □ (PFA cable) It is used to connect to the controller. Orange 5 pcs. per set	

#### Controller

Туре	Appearance	Model No.	Description
Safety controller		SQ4-C11	Up to 4 safety liquid leak sensors can be connected. Control Category 4, PLe, SIL3

## **Hook-up connector**

• CN-EP2 • CN-EP3





## SPECIFICATION

#### **Sensors**

		Туре	For standard liquid	For chemical liquid				
	g PNP	output	SQ4-A21-P	SQ4-A22-P				
Item	MPN	output	SQ4-A21-N	SQ4-A22-N				
CE marking directive compliance		mpliance	Machinery Directive, EMC Directive, RoHS Directive					
Sensing object (Note 2)		2)	Water (Standard liquid) (Note 3) Sulfuric acid, Hydrochloric acid, Phosphoric acid Fluorinert™ (Note 4), Galden® (Note 4), Hydroflu					
Supply vo	oltage		12 to 24 V DC ±10 % F	Ripple P-P 10 % or less				
Current c	consumption		30 mA	or less				
Utilization	n category		DC-12,	, DC-13				
Detection output (Leakage detection)			<pnp output="" type=""> PNP open-collector transistor <ul> <li>Maximum source current: 50 mA</li> <li>Applied voltage: Same as the supply voltage</li> <li>(between detection output and +V)</li> <li>Residual voltage: 2.5 V or less (at 50 mA source current)</li> </ul> <pnp output="" type=""> <ul> <li>NPN open-collector transistor</li> <li>Maximum sink current: 50 mA</li> <li>Applied voltage: Same as the supply voltage</li> <li>(between detection output and 0 V)</li> <li>Residual voltage: 2 V or less (at 50 mA sink current)</li> </ul></pnp></pnp>					
Res	sponse time		10 ms or less					
Out	tput operation		ON when normal condition or initial detection, OFF when detection leakage or wrong installation					
Sho	ort-circuit prote	ection	Incorporated					
Detection auxiliary output (Initial detection)		put	<pnp output="" type=""> PNP open-collector transistor • Maximum source current: 50 mA • Applied voltage: Same as the supply voltage (between detection auxiliary output and +V) • Residual voltage: 2.5 V or less (at 50 mA source current)</pnp>	<npn output="" type=""> NPN open-collector transistor • Maximum sink current: 50 mA • Applied voltage: Same as the supply voltage (between detection auxiliary output and 0 V) • Residual voltage: 2 V or less (at 50 mA sink current)</npn>				
			50 ms or less					
Out	tput operation		ON when normal condition, OFF when initial detection or accidental leakage					
Sho	ort-circuit prote	ection	Incorporated					
Protection	n		IP65 / IP67 (IEC)					
Ambient temperature			-10 to +55 °C +14 to +131 °F (No dew condensation or icing allowed) (Note 5), Storage: -10 to +55 °C +14 to +131 °F					
Ambient humidity			35 to 85 % RH, Storage: 35 to 85 % RH					
Emitting element			Infrared LED (modulated)					
Material			Enclosure: Polypropylene	Enclosure: PFA				
Cable			0.18 mm² 4-core PVC cabtyre cable, 2 m 6.562 ft long  0.1 mm² 4-core PFA cabtyre cable, 2 m 6.562 ft long					
Weight			Net weight: 45 g approx., 0	Gross weight: 110 g approx.				

Notes: 1) Where measurement conditions have not been specified precisely, the conditions used were an ambient temperature of +20 °C +68 °F.

- 2) Highly viscous liquid may not be stably detected.
- 3) The agents mentioned above are examples. It may not be detected depending on viscosity the agent. Before using this device, check the detecting liquid and installation condition.
- 4) Fluorinert is the world wide trademark of 3M. Galden is the registered trademark of Solvay.
- 5) Liquid being detected should be also kept within the rated ambient temperature range.

## SPECIFICATION

#### Controller

Model No.		SQ4-C11				
CE marking directive compliance		Machinery Directive, EMC Directive, RoHS Directive				
ω.	International standard	ISO 13849-1 (Category 4, PLe), IEC 61508-1 to 7 (SIL3)				
Applicable standards	Japan	JIS B 9705-1 (Category 4), JIS C 0508-1 to 7 (SIL3)				
	Europe (Note 2)	EN 55011 Class A, EN 61000-6-2, EN 50178, EN ISO 13849-1 (Category 4, PLe), EN 61508-1 to 7 (SIL3)				
able	North America (Note 3)	ANSI/UL 508, CAN/CSA C22.2 No.14				
plica	South Korea	S1-G-1, S2-W-5, KS C IEC 60947-5-2				
₹	SEMI	Conforming to SEMI-S2-0310a				
Pov	ver voltage	24 V DC <sup>+10</sup> <sub>-15</sub> % Ripple P-P 10 % or less				
Cor	sumption current	200 mA or less				
Control output [OSSD 1 (Y1), OSSD 2 (Y2)]		PNP open-collector transistor / NPN open-collector transistor (switch method) <selecting output="" pnp="">  * Maximum source current: 200 mA  * Applied voltage: Same as power voltage  (between control output to +V)  * Residual voltage: 2.5 V or less (at 200 mA source current)  * Residual voltage: 2.0 V or less (at 200 mA sink current)</selecting>				
	Response time	20 ms or less (excluding the response time of the sensor)				
	Operation mode (Output operation)	ON when normal condition or initial detection, OFF when detection leakage or wrong installation				
	Protection circuit (Short-circuit protection)	Incorporated				
	Utilization category	DC-12, DC-13				
	sor monitor output X1, 2, 3, 4, Non-safety out)	PNP open-collector transistor / NPN open-collector transistor (switch method) <selecting output="" pnp="">  • Maximum source current: 60 mA  • Applied voltage: Same as power voltage (between sensor monitor output to +V)  • Residual voltage: 2.5 V or less (at 60 mA source current)  • Residual voltage: 2.0 V or less (at 60 mA sink current)</selecting>				
	Response time	100 ms or less (excluding the response time of the sensor)				
	Operation mode (Output operation)	ON when normal condition, OFF when initial detection or accidental leakage				
	Protection circuit (Short-circuit protection)	Incorporated				
	Utilization category	DC-12, DC-13				
Loc	kout output	OFF for lockout (Rating: Same as sensor monitor output)				
Aux	iliary output	Negative logic output of control output 1/2 (OSSD 1/2) (Rating: Same as sensor monitor output) [Auxiliary output ON when control output 1/2 (OSSD 1/2) is OFF]				
Fun	ctions	Interlock / lockout cancel / Test input / External device monitor / Safety input / Control output polarity selection / Non-safety output polarity selection / Sensor connection number setting				
Protection		IP20 (IEC) (However, it should be in IP54 protection structure of control panel)				
Ambient temperature		-10 to +55 °C +14 to +131 °F (No dew condensation or icing allowed), Storage: -20 to +70 °C -4 to +158 °F				
Ambient humidity		35 to 85 % RH, Storage: 35 to 85 % RH				
PFHD		When PNP output is selected: 1.89 × 10 <sup>-9</sup> (when connecting 4 safety liquid leak sensors) When NPN output is selected: 1.80 × 10 <sup>-9</sup> (when connecting 4 safety liquid leak sensors)				
MTTFD		100 years or more				
Material		Main unit case: PC+ABS (alloy)				
Wei	ght	Net weight: 170 g approx., Gross weight: 440 g approx.				
Note	s: 1) Whore measurement o	onditions have not been specified precisely, the conditions used were an ambient temperature of +20 °C +68 °F.				

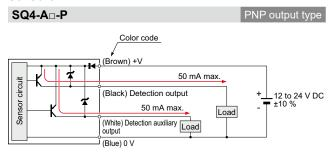
Notes: 1) Where measurement conditions have not been specified precisely, the conditions used were an ambient temperature of +20 °C +68 °F. PFHD: Probability of dangerous failure per hour, MTTFD: Mean time to dangerous failure (in years)

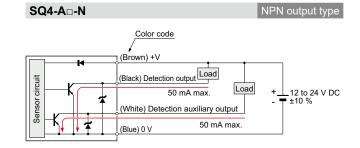
2) Regarding EU Machinery Directive, a Notified Body, TÜV SÜD, has certified with the type examination certificate.
3) With regards to the standards in the US, under the US regulation 29 CFR 1910.7, TÜV SÜD America, a Nationally Recognized Testing Laboratory (NRTL) certified by OSHA, has certified with the safety certificate based on UL / ANSI standards. With regards to the standards in Canada, under the safety regulations based on CEC (Canadian Electric Code), TÜV SÜD America, a Certification Body

accredited by SCC, has certified with the safety certificate based on CSA standards.

## I/O CIRCUIT AND WIRING DIAGRAMS

#### **Sensors**

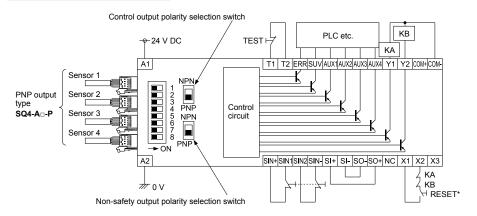




### Controller

SQ4-C11 Controller

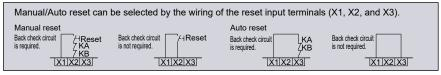
#### For operation with PNP output



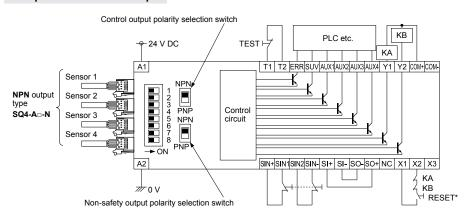
KA, KB: External devices

Forced guide relay, magnet contactor or monitored valve

#### \*RESET



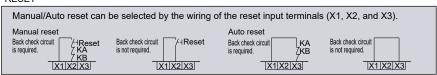
### For operation with NPN output



KA, KB: External devices

Forced guide relay, magnet contactor or monitored valve

#### \*RESET

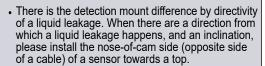


### PRECAUTIONS FOR PROPER USE



- This product is a sensor for detecting leak of fluids.
- When this product is used with safety devices, construct the system such that the device itself.
- Before using this device, check whether the device performs properly with the functions and capabilities as per the design specifications.
- Avoid using this device in an explosive atmosphere because this product does not have an explosive-proof protective construction.

#### Installation





- Use the mounting bracket **MS-SQ4-**□ (optional) which suits the liquid to detect.
- Periodical checking of operation is recommended with the liquids which are not dangerous (water, alcohol, etc.).
- The amount of detection may change with the conditions of the installation surface.
- Be sure to use the mounting bracket MS-SQ4 (optional) when installing this device to avoid
   human error, etc. Reliable detection cannot be
   quaranteed when this sensor is used alone.

#### **Maintenance**



- Before conduct maintenance, be sure that the system is in safety state.
- When using chemical liquid, use proper protections such as groves, masks, goggles, helmets etc. When using protections, be sure to read manuals of them and use properly.
- Dispose or reinstall in different environment, flush with DI water.

#### **Mounting**

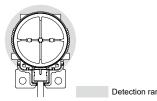


 Keep enough space for maintenance when mounting this product.



#### Leakage detection condition and variation factor

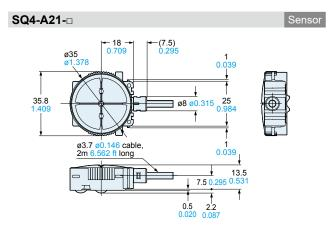
- Leak detection part of this product properly detects the leakage in the following condition.
  - 1 Detection range: Area except backward of this product (liquid must enter to the detection range)
  - 2 Material of installation surface: Hard vinyl chloride or Stainless steel
  - Surface condition for installation:
     Glossy surface (surface roughness: corresponding 0.4 μmRa) and clean surface.
  - 4. Installation surface angle: Horizontal



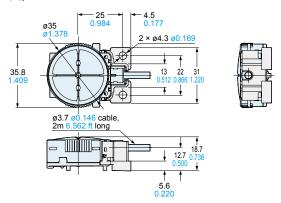
- This product may not detect properly liquid in following element
- 1. Liquid kind, consistency (surface tension) and air bubble incorporation.
- Material, roughness, angle, dirtiness and liquid absorption of surface of installed surface of sensor.
- 3. Wrong selection of dedicated mounting bracket.
- Check the detecting liquid and the installation condition before use.

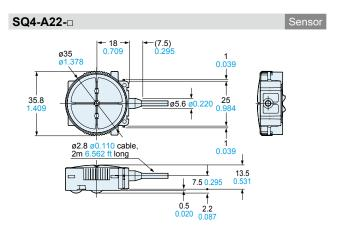
## DIMENSIONS (Unit: mm in)

The CAD data can be downloaded from our website.

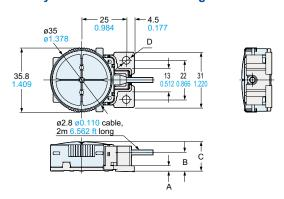


## Assembly dimensions with mounting bracket for MS-SQ4-21



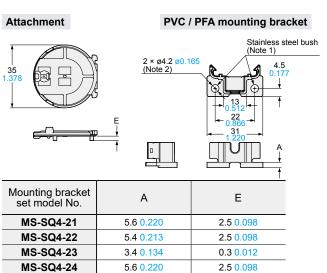


#### Assembly dimensions with mounting bracket



Mounting bracket set model No.	Α	В	С	D
MS-SQ4-22	5.4 0.213	12.7 0.500	18.7 0.736	2 × ø4.2 ø0.165
MS-SQ4-23	3.4 0.134	10.5 0.413	16.5 0.650	2 × ø4.3 ø0.169
MS-SQ4-24	5.6 0.220	12.7 0.500	18.7 0.736	2 × ø4.3 ø0.169

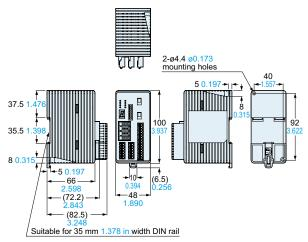
MS-SQ4-□ Mounting bracket set



Notes: 1) Drawing above is for PFA mounting bracket.
PVC mounting brackets do not incorporate stainless steel bushes.

2) The size of mounting holes of PVC mounting bracket is  $\emptyset 4.3 \text{ mm } \emptyset 0.169 \text{ in}$ 





## Disclaimer

The applications described in the catalog are all intended for examples only. The purchase of our products described in the catalog shall not be regarded as granting of a license to use our products in the described applications. We do NOT warrant that we have obtained some intellectual properties, such as patent rights, with respect to such applications, or that the described applications may not infringe any intellectual property rights, such as patent rights, of a third party.



## Panasonic Industry Co., Ltd.

Industrial Device Business Division 7-1-1, Morofuku, Daito-shi, Osaka 574-0044, Japan industrial.panasonic.com/ac/e/