

High-frequency AC Method

Compact Fan Type Ionizer ER-Q



ER-Q



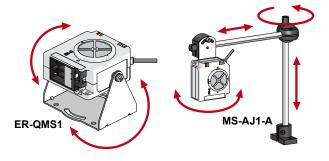




No need for compressed air! Introducing exceptional freedom of installation in a super-compact size

Compact body with outstanding installation freedom

With a super-compact body that measures just W33 \times H60 \times D65 mm W1.299 \times H2.362 \times D2.559 in, the **ER-Q** can be installed as if it were a sensor. A knob lets you adjust airflow to suit your application.




Outstanding charge removal performance

A proprietary, high-frequency AC design and sirocco fan deliver outstanding charge removal performance with exceptional ion balance, even at low airflow settings. The **ER-Q** is particularly well suited for use in spot charge removal applications with semiconductor post-processes and electronic component fabrication equipment.

Designed for maintainability and peace of mind


You can easily check if the unit needs maintenance or has a fan malfunction by means of its LED indicator or output.

One-touch removal and reattachment of the discharge needle unit and filter allows the number of man-hours required for replacement and cleaning to be reduced.



APPLICATIONS

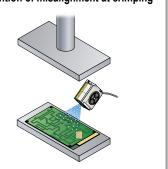
Removing dust on tape before taping



Prevention of part feeder clogging



Prevention of misalignment at crimping



ORDER GUIDE

Туре	Appearance	Change removal time (±1,000V→±100V)	Ion balance	Model No.
Compact fan type		1.5 sec. approx. (Note)	±10 V or less (Note)	ER-Q

Note: Typical value at 100 mm 3.937 in from directly in front of air outlet, fan speed MAX., with no filter installed.

OPTIONS

Designation	Model No.	Description		
Mounting bracket	ER-QMS1	The ER-Q mounting bracket. Adjust the air output direction.		
O	ER-QCC2	Length 2 m 6.562 ft	0.13 mm² 8-core connector cabtyre cable Cable outer diameter: ø3.7 mm ø0.146 in	
Connector attached cable	ER-QCC5	Length 5 m 16.404 ft		
AC adapter	ER-VAPS1	IN: 100-240 V AC, 50/60 Hz, 40 VA OUT: 24 V DC, 750 mA Ambient temperature: 0 to +40 °C +32 to +104 °F		
Discharge needle unit	ER-QANT	Unit with tungsten needles (1 pc.)		
Air filter	ER-QFX5	Fan intake filter (5 pcs. per set)		

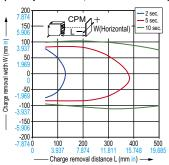
CHARGE REMOVAL CHARACTERISTICS (TYPICAL)

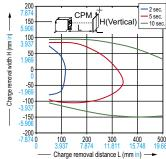
PRECAUTIONS FOR PROPER USE

• Measured using a 150 × 150 mm 5.906 × 5.906 in CPM (charge plate monitor). (At center of CPM)

Charge removal field (horizontal direction) (Fan speed MAX., filter is mounted) (Fan speed MAX., filter is mounted)

Charge removal field (vertical direction)





- Never use this product in a device for personnel protection.
- In case of using devices for personnel protection, use products which meet laws and standards, such as OSHA, ANSI or IEC etc., for personnel protection applicable in each region or country.
- · Do not use this product in places where there may be a danger of flammable or combustible items being present.

SPECIFICATIONS

	Туре	Compact fan type	
Item	Model No.	ER-Q	
CE marking directive compliance		EMC Directive, RoHS Directive	
Charge removal time (±1,000 V → ±100 V)		1.5 sec. approx. (Note 2)	
Ion balance		±10 V or less (Note 2)	
Power supply voltage		24 V DC ±10%	
Power consumption		200 mA or less	
Discharge method		High-frequency AC method	
Discharge output voltage		±2 kV approx.	
Max. fan speed		6.4 m/s (Note 2)	
Max. fan volume		0.2 m³/min.	
Output (CHECK, ALARM)		NPN transistor / open collector	
	Output operation	Check: ON when discharge check (Note 3) detected OFF at all other times Error: OFF when discharge error or fan error (Note 3) detected ON at all other times	
	Short-circuit protection	Incorporated	
Indicators		Discharge (DSC): Green LED, Alarm (ALARM): Red LED	
Ozone generation amount		0.02 ppm or less (Note 2)	
Ambient temperature		0 to +50 °C +32 to +122 °F (No dew condensation allowed), Storage: -10 to +65 °C +14 to +149 °F	
Ambient humidity		35 to 65% RH (No dew condensation allowed), Storage: 35 to 65% RH	
Vibration resistance		10 to 150 Hz frequency, 0.75 mm 0.030 in double amplitude in X, Y and Z directions for two hours each	
Grounding method		C (capacitor) grounding	
Material		Enclosure: PBT, Discharge needle: Tungsten	
Weight		Net weight: 110 g approx.	
Accessory		Connector for wiring: 1 set [Manufactured by Molex: Housing (5557-08P), Terminal (5556T)]	

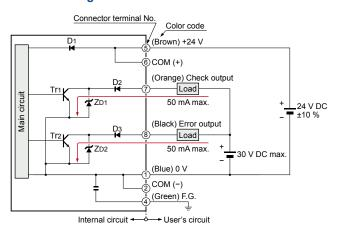
- Notes: 1) Where measurement conditions have not been specified precisely, the conditions used were an ambient temperature of +20 °C +68 °F.

 2) Typical value at 100 mm 3.937 in from directly in front of air outlet, fan speed MAX., with no filter installed.

 3) Discharge check: Drop in discharging status detected. Discharge error: Abnormal discharge detected. Fan error: Fan operating problem detected.

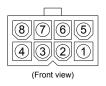
I/O CIRCUIT AND WIRING DIAGRAMS

I/O circuit diagram



Symbols ... D1: Reverse supply polarity protection diode D2, D3: Input protection diode ZD1, ZD2, : Surge absorption zener diode Tr1, Tr2, : NPN output transistor

Connector terminal arrangement

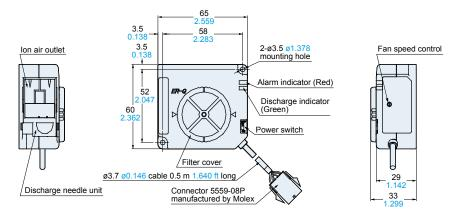


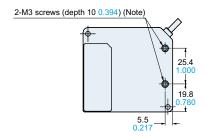
Terminal No.	Description	Color code
1	0 V	Blue
2	COM (-)	
3	N.C. (no connection)	
4	F.G.	Green
(5)	+24 V	Brown
6	COM (+)	
7	Check output	Orange
8	Error output	Black

DIMENSIONS (Unit: mm in)

The CAD data can be downloaded from our website.

ER-Q Ionizer main unit

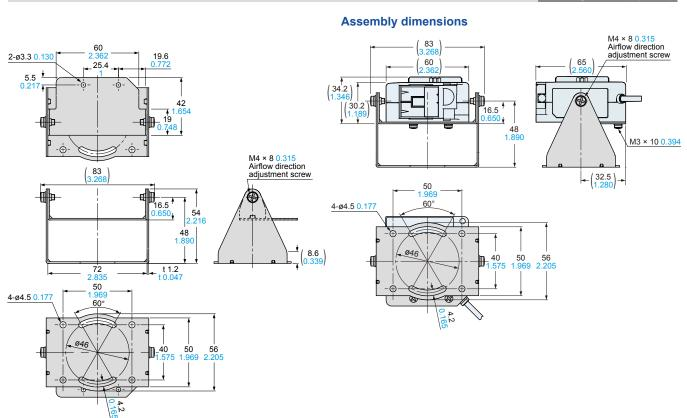




Note: Screw threads exclusive for mounting brackets. Do not use them in mounting with other products.

When mounting this product directly to a case or such, fix it with M3 screws using 2-ø3.5 ø1.378 mounting holes.

ER-QMS1 Mounting bracket (Optional)



Disclaimer

The applications described in the catalog are all intended for examples only. The purchase of our products described in the catalog shall not be regarded as granting of a license to use our products in the described applications. We do NOT warrant that we have obtained some intellectual properties, such as patent rights, with respect to such applications, or that the described applications may not infringe any intellectual property rights, such as patent rights, of a third party.



Panasonic Industry Co., Ltd.

Industrial Device Business Division 7-1-1, Morofuku, Daito-shi, Osaka 574-0044, Japan industrial.panasonic.com/ac/e/